

## **Leather Suit Measurement**

Follow the instructions carefully and use the photos as an aid. We urge you to repeat and double check all measures. All measurements must be measured in centimetres with a soft ruler tape. Take the measurements with the help of a second person. The measuring tape should have just one finger of slack (finger between tape and body part) when recording. DO NOT add extra slack to any measures. The measurements in below pictures (white text) are the measurements of our model and should give a reference. For consistent Navel height around waist, tie a shoelace/ belt or similar around waist at navel height. If you have nothing to use, you can set your pants waistband at navel height (just make sure the waistband is straight and doesn't fall down). For

First Measurement: Height- Size in CM (from base of neck to the above ankle bone (total length of the leather suit). (record in measurement form at bottom of document)




Measure around the fullest part of the chest while holding the tape high under the arms. Be sure that tape does not fall down on the back. Measure with AND without back protector and record both in table at bottom of document.

Chest = 92 cm 1. Chest with Back Protector = 97 cm




Info: The belly button (Navel) forms the waist for all following measurements



2. Waist (Navel) = 77 cm With Back Protector = 81 cm



Measure the neck. NOTE: Hold tape around neck, then turn head to the left before taking the measurement.



Find the top of the shoulder bone. Measure around elbow (as shown) to Wrist bone. NOTE: A slight bend of elbow as shown - you can rest hand on upper thigh, parallel to groin (see page 4 for more info)


4. Full outer arm length (Shoulder to wrist bone) = 63 cm



5. Shoulder to elbow = 35 cmNOTE: Keep your finger at the finishing elbow point (for next measurement)

3. Neck = 37 cm









Bend elbow 90 degrees, make a tight fist, and flex the biceps.

Measure around the largest part of the flexed biceps.

Bend arm 90 degrees, make a tight fist, and flex the forearm. Measure around the largest part of the flexed forearm.

6. Elbow to wrist = 28cm Start from Point 5 Finish point, measure to wrist bone

7. Biceps = 34 cm over the thickest part

8. Forearm circumference = 32cm over the thickest point



Measure around wrist bone

9. Wrist = 17 cm



Find shoulder bone with finger first, measure across without too much bend in the tape



10. Shoulder to Shoulder = 45 cm (from bone to bone)

11. Neck Front to Navel = 35 cm (between start of collarbones)

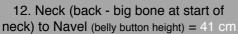
Please tie a shoelace/ belt around waist to get the point of reference for following measurement (Point 12). Or, if you have nothing to use, you can set your pants waistband at navel height (just make sure the waistband


is straight and doesn't fall down)

\*Mass Sports and Mass Sports UK are not responsible for you providing us with the wrong measurements and there will be no refunds/warranty claims issued if such occurrence arises.









13. From the base of neck (front - between start collarbones) through the crotch to the base of neck (back - big bone at start of neck) = 145 cm





14. Hip/ Bum (thickest point) = 89 cm Measure over the thickest point



15. Upper Thigh = 54 cm
Do a partial crouch, and flex the thigh before measuring.



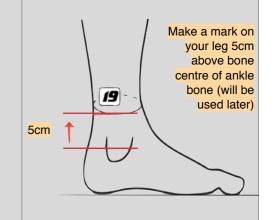
16. Lower Thigh = 42 cm
Flex the knee and thigh before
measuring, approx 15cm up from
centre of knee



17. Knee = 38 cm
Flex Knee 90 Degrees before taking measure



18. Calf = 36 cm Measure around largest part



19. Ankle = 19cm
Measure circumference, 5cm above
ankle bone (flat part of leg before rise of
ankle). Make a mark with tape or pen to
be used in next steps...

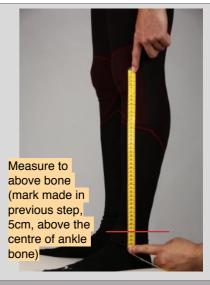




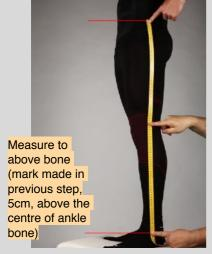
20. Inseam = 66 cm Measure from the top of the crotch to above ankle bone (5cm above the centre of ankle bone)



21. Waist (navel height) to the centre of knee cap = 60 cm



22. Knee to Ankle = 35 cm Centre of knee to above ankle bone (5cm above the centre of ankle bone)



23. Side of the leg, navel height to above ankle bone (5cm above the centre of ankle bone)

# Points 4, 5, 6

Point 4. Complete outer sleeve - this should be equal to measurements 5 (shoulder to elbow) + 6 (elbow to wrist). E.g if your number of point 5 is 35cm and your point 6 is 28cm, Point 4 should be 63cm.

Please measure all 3 points, starting with finding the bone at the top of the shoulder (you can mark with tape or pen):

**IMPORTANT:** 

Point 4 - From this bone point at the top of shoulder, measure to/ around elbow, to the wrist bone.

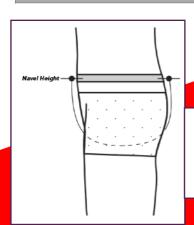
Points 5 & 6: With the same angle of the elbow, measure from the same point at top of shoulder bone to the midpoint of elbow (Point 5), then use THIS point at elbow to measure to the same point at the wrist bone for Point 6.

Point 5 + 6 should equal your Point 4 measurement.

## Points 20, 21, 22, 23

Please make sure that for points 20, 22 & 23 (measuring to above ankle bone), you measure to the SAME marker point made in Point 19 (before the rise of the ankle bone - we recommend 5cm above the centre of ankle bone (4cm for kids, 6cm if tall adult). To get a consistent measurement from Navel, you can tie a shoelace around the waist at the Navel height or if nothing is available, set your pants waistband at navel height (just make sure the waistband is straight and doesn't fall down).

Point 21: Starting at navel level, measure to the centre of knee cap, from THIS point at knee cap, measure to above ankle marker (as explained above) for Point 22. Point 23: Start from same point at navel level (as in point 21) and measure to above ankle (as explained above).



Additional Point - Measure from Navel at front, through crotch to navel height at back (tie a shoelace or similar around waist at navel height to get accurate reading on the back). Similar to above, Points 11, 12 + 13A should equal the measurement of Point 13.

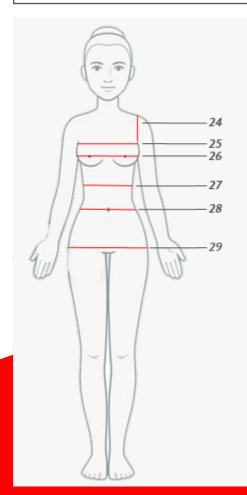


Measuring Data:	Measure: (without back protector)	With Back Protector (empty boxes only)
Rider Name:	X	X
Height/ Size in CM: From base of neck at front to just above ankle bone (total length of the leather suit)	cm	Х
Weight in kg:	kg	X
1. Chest = cm Chest		
2. Waistline (Navel) = cm		
3. Neck = cm Neck		X
4. Complete Outer Sleeve (Shoulder to Wrist Bone) = cm Complete outside sleeve length		X
5. Shoulder to Elbow = cm Shoulder to elbow		X
6. Elbow to Wrist = cm Elbow to wrist		X
7. Bicep = cm Biceps		X
8. Forearm = cm Forearm		X
9. Wrist = cm Wrist		Х
10. Shoulder to Shoulder = cm Shoulder to shoulder		X
11. Front, Base of Neck to Navel = cm Nack to navel		X
12. Back, Base of Neck to Waistline (Navel) = cm Neck to waistline (back)		
13. Front of Neck through Crotch to Back of Neck = cm From neck through crotch to back of neck		
13A. Navel through Crotch to Navel Height Back = cm Make sure you have a level line from front Navel to back		
14. Hips (Thickest Part) = cm Hips/ Bum Biggest Part		Х
15. Upper Thigh = cm Upper thigh Widest Part		X



16. Lower Thigh = cm Lower thigh Knee and Thigh Flexed	X
17. Knee = cm Knee Flexed at 90 degrees	X
18. Calf = cm Calf	X
19. Ankle = cm Above ankle bone	X
20. Inseam = cm Inseam, touching crotch to above ankle bone	X
21. Waistline (Navel) to Centre of Knee Cap = cm Waistline to centre of knee	X
22. Knee to Ankle = cm Centre of outside knee to above ankle bone	X
23. Waistline (Navel) to Ankle = cm Side of leg, Navel height to above ankle bone	Х

Riders Signature	Date



Ladies ONLY Measurements Follow the instructions carefully.	without back protector	with back protector
24. Shoulder Circumference = cm From top of shoulder, under armpit and back to top of shoulder		X
25. Chest circumference = cm Tape should be directly under armpits		
26. Bust = cm  Measure circumference at nipple height (fullest part of chest)		
27. Mid waist = cm  Measure circumference at half way point between the bottom of breast and belly button		
28. Waist (navel) = cm  Measure circumference at navel (belly button)		
29. Hips = cm Measure circumference at fullest part of hips		Х

By completing this Order Form, you are confirming your order and are agreeing to our Terms & Conditions and Privacy Policy set out on our website - <a href="https://www.masssportsuk.com/terms">https://www.masssportsuk.com/terms</a>

\*Mass Sports and Mass Sports UK are not responsible for you providing us with the wrong measurements and there will be no refunds/warranty claims issued if such occurrence arises.

Mass Sports UK by GR www.masssportsuk.com masssportsuk@gmail.com



# Riders Contact & Shipping Information

Name			
Phone Number			
Email			
Address			
City	County	_	Postcode
City	County	]	Postcode
City	County	]	Postcode
City  Riders Signature	County	]	Postcode
	County	]	Postcode
	County		Postcode
	County	]	Postcode

By completing this Order Form, you are confirming your order and agreeing to our Terms & Conditions and Privacy Policy set out on our website - <a href="https://www.masssportsuk.com/terms">https://www.masssportsuk.com/terms</a>

\*\*Mass Sports and Mass Sports UK are not responsible for you providing us with the wrong measurements and there will be no refunds/warranty claims issued if such occurrence arises.